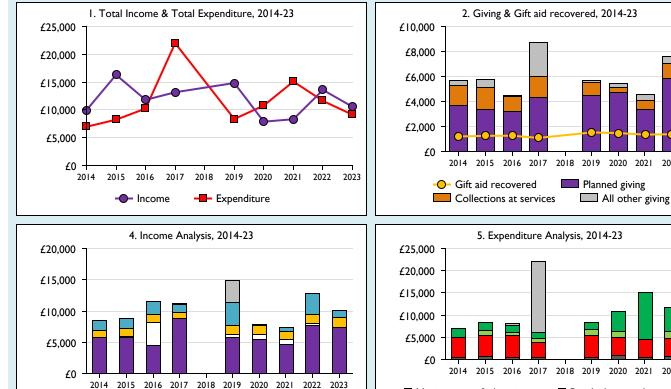
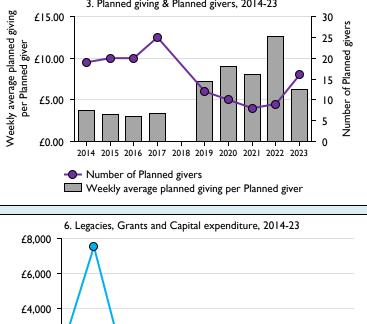
## Finance Dashboard for the Parish of Clipsham: St Mary in the deanery of RUTLAND





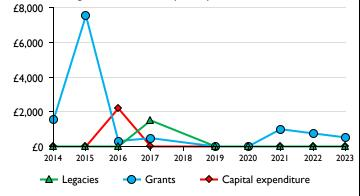


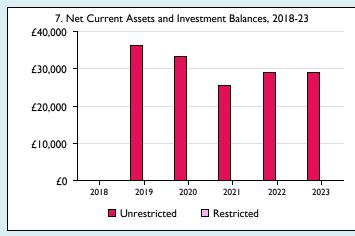
3. Planned giving & Planned givers, 2014-23

30 givers 25

20

15





□ Fundraising

PCC Fees

Total giving

Gift aid recovered

Weekly average planned giving per planned giver (2023) Parish: 6.19

Number of churches in parish (2023): I Parish code: 280353

## Notes & definitions

Diocese: 0.0

This dashboard contains figures as submitted by churches currently in the parish; gaps may be the result of missing returns. Graph 2 shows a detailed breakdown of the **Total giving** figure in graph 4.

2022 2023

2022 2023

- Graph 3: Planned giving = Tax efficient planned giving + Other planned giving; Planned givers = Tax efficient planned givers + Other planned givers. Graph 4 shows income other than grants and legacies.
- Graph 4: Total giving = Tax efficient planned giving + Other planned giving + Collections at services + All other giving, including special appeals.

Graph 4: Other income = Dividends, interest, income from property + Any other income.

Graph 5 shows expenditure other than capital expenditure.

Graph 5: Other expenditure = Fund-raising activities + Mission and evangelism costs + Cost of trading + Other expenses.

Graph 5: Running expenses & utilities also includes governance costs.

Graphs I-6: Unrestricted and Restricted amounts have been combined.

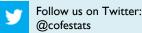
For further definitions please see the guidance notes attached to the Return of Parish Finance:

Variations from year to year may be the result of changes in the number of churches that submitted returns, or changes in parish/benefice structure.

Number of churches included in returns: 2014 1;2015 1;2016 1;2017 1;2019 1;2020 1;2021 1;2022 1;2023 1.

Trading

Other income





Produced by Data Services, Church House, Great Smith Street, London SWIP 3AZ. Date of production: 15/11/2024. Every effort has been made to ensure that data are reliable. We would be pleased to be notified of any significant errors or omissions by email to statistics.unit@churchofengland.org